Military-Friendly Jobs

A feature on DEED's MinnesotaWorks.net job bank enables employers to designate job openings as 'military-friendly.'

InnesotaWorks.net,
DEED's no-fee online
job bank, has a unique way of
helping current and former
military service members
connect with good-fit employers:
the military-friendly job posting.
Employers posting their job
openings on MinnesotaWorks.
net have the option of
designating their job "militaryfriendly" to encourage veterans
to apply. 1

Job seekers registering on MinnesotaWorks.net are asked whether they have served in the U.S. military. If they answer "yes," then job postings with the military-friendly designation appear at the top of their job search results. Similarly, the resumes of veteran job seekers automatically appear at the top of employers' resume search results.

This article is a first look at trends in military-friendly job postings. The military-friendly designation was available to employers starting in late February 2012; the data used in this analysis come from all military-friendly and general job postings between March 2012 and December 2014. Military-friendly postings represent a small but growing share of all job postings. While holding steady at 4 to 6 percent from March 2012 through December 2013, the military-friendly share of total job postings climbed to nearly one-fifth (19 percent) by December 2014 (see Figure 1).




FIGURE 1

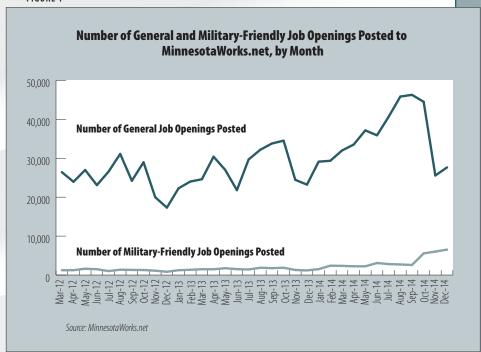
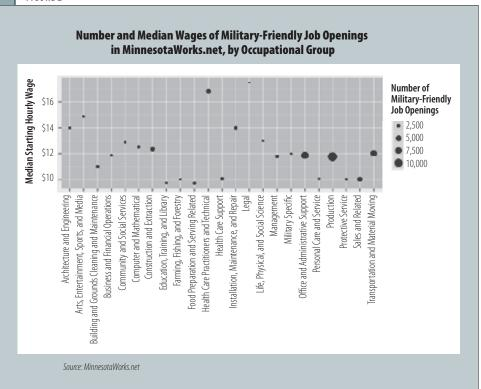




FIGURE 2



What kinds of jobs are represented by military-friendly job openings? Unsurprisingly, military-specific and protective service occupations have the highest share of militaryfriendly jobs (see Table 1). The most common occupations for military-friendly job openings are in production, office and administrative support, and transportation and material moving (see Figure 2, where the size of the bubble corresponds to the number of militaryfriendly job openings). All three of these occupational groups tend to offer a starting wage of \$12 per hour. Although they represent fewer job openings, health care practitioner and legal occupations tend to offer the highest starting wages of between \$16 and \$18 per hour.

Employers in the public administration, construction and transportation industries are most likely to post their job openings as militaryfriendly (see Table 2). But as with general job openings, the bulk of military-friendly job openings are with employers in the administrative support, waste management and remediation industry, which includes staffing agencies (see Figure 3). Health care and manufacturing round out the top three industries in terms of number of openings posted, with manufacturing offering the highest starting wages of the three. Overall, jobs



Occupations Associated with Military-Friendly Job Openings Posted to MinnesotaWorks.net, March 2012 to December 2014

Major Occupational Group of Job Opening	General Job Openings	Military-Friendly Openings	% Military-Friendly Openings	Median Starting Wage of Military-Friendly Job Openings*
Military Specific	298	1,082	78.4%	N/A
Protective Service	6,122	2,314	27.4%	\$10.00
Construction and Extraction	32,841	3,990	10.8%	\$12.34
Transportation and Material Moving	66,437	7,547	10.2%	\$12.00
Health Care Support	33,906	2,808	7.6%	\$10.05
Sales and Related	66,021	5,402	7.6%	\$10.00
Community and Social Services	20,057	1,641	7.6%	\$12.89
Health Care Practitioners and Technical	51,504	4,025	7.2%	\$16.84
Computer and Mathematical	27,118	2,098	7.2%	\$12.48
Management	33,179	2,525	7.1%	\$11.76
Farming, Fishing and Forestry	7,654	540	6.6%	\$10.00
Installation, Maintenance and Repair	49,239	3,464	6.6%	\$14.00
Business and Financial Operations	30,621	2,111	6.4%	\$11.85
Arts, Design, Entertainment, Sports and Media	7,930	539	6.4%	\$14.90
Office and Administrative Support	139,351	9,176	6.2%	\$11.85
Production	204,401	12,437	5.7%	\$11.75
Building and Grounds Cleaning and Maintenance	39,987	2,409	5.7%	\$11.00
Occupation Unknown	28,639	1,653	5.5%	\$10.50
Life, Physical and Social Science	4,919	273	5.3%	\$13.00
Architecture and Engineering	28,765	1,317	4.4%	\$14.00
Education, Training and Library	17,271	730	4.1%	\$9.71
Food Preparation and Serving Related	41,948	1,647	3.8%	\$9.70
Legal	1,020	40	3.8%	N/A
Personal Care and Service	64,712	1,038	1.6%	\$10.05

^{*} Salary information is not required when posting a job on MinnesotaWorks.net; 29 percent of job openings are associated with a salary. N/A means fewer than 10 job postings contained this salary information.

Source: MinnesotaWorks.net



Employer Industries Associated with Military-Friendly Job Openings Posted to MinnesotaWorks.net, March 2012 to December 2014

Industrial Sector of Job Opening	General Job Openings	Military-Friendly Openings	% Military-Friendly Openings	Median Starting Wage of Military-Friendly Job Openings*
Public Administration	12,291	3,379	21.6%	\$15.94
Construction	15,540	3,938	20.2%	\$14.00
Transportation and Warehousing	28,438	4,445	13.5%	\$12.38
Real Estate Rental and Leasing	6,844	885	11.5%	\$9.00
Wholesale Trade	29,295	3,702	11.2%	\$12.00
Utilities	3,229	357	10.0%	\$14.50
Manufacturing	76,531	8,323	9.8%	\$12.60
Mining	1,043	103	9.0%	N/A
Management of Companies and Enterprises	11,239	1,097	8.9%	\$13.00
Retail Trade	46,559	3,512	7.0%	\$8.50
Finance and Insurance	30,231	2,099	6.5%	\$11.52
Agriculture, Forestry, Fishing and Hunting	6,991	471	6.3%	\$11.50
Health Care and Social Assistance	172,073	11,268	6.1%	\$10.00
Educational Services	16,565	1,027	5.8%	\$13.31
Professional, Scientific and Technical Services	32,191	1,819	5.3%	\$13.00
Information	12,653	695	5.2%	\$12.25
Industry Unknown	27,966	1,445	4.9%	\$14.90
Administrative Support, Waste Management, Remediation	392,747	19,654	4.8%	\$11.25
Accommodation and Food Services	32,254	1,398	4.2%	\$9.50
Other Services (except Public Administration)	38,346	993	2.5%	\$12.00
Arts, Entertainment and Recreation	10,909	194	1.7%	\$14.00

^{*} Salary information is not required when posting a job on MinnesotaWorks.net; 29 percent of job openings are associated with a salary. N/A means fewer than 10 job postings contained this salary information.

Source: MinnesotaWorks.net

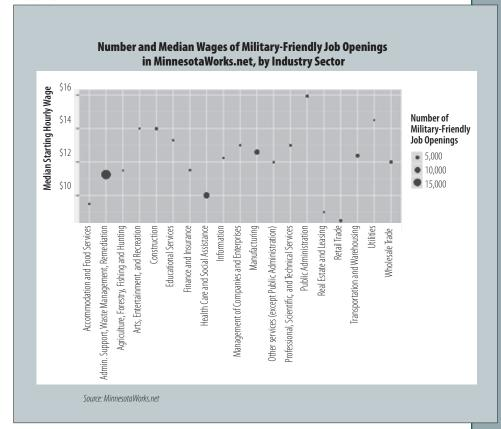
in the public administration industry tend to offer the highest starting wages, followed by the utilities, construction and arts, entertainment and recreation industries.

The public administration industry is unique as well because the Minnesota Veterans Preference Act gives veterans a limited preference over non-veterans in hiring and promotion for most Minnesota public employment positions. This preference holds true at all levels of public employment, from school districts to counties to state. No other industry has a similar dictate. As these data make clear, though, many other employers wish to recruit veterans to fill their vacancies.

Where are military-friendly jobs located? Hennepin County stands out in Figure 4 for having the most military-friendly job openings of any county, with St. Louis County and the wider Twin Cities metro region also providing significant numbers of openings. This is unsurprising given overall employment levels in these counties.

Figure 5 shows a more patchwork pattern of military-friendly job openings as a share of the total job openings on MinnesotaWorks.net. Here, Goodhue, Houston,







HOTO: KAP KIM

Pennington and Watonwan counties all stand out as having relatively high shares (over 20 percent) of military-friendly job openings. Taken together, these four counties do not have a significantly different mix of occupations or industries from the state as a whole. Rather, at the county level, one or two large employers using the military-friendly designation can have an outsized effect in a small pool of jobs.

Although we don't have data on the important question of how many military-friendly job postings result in the successful hiring of a veteran job seeker, or even whether more resumes and applications are solicited from veteran job seekers, the data do suggest that more and more employers are making use of this recruiting tool. •

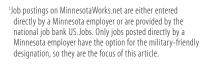


FIGURE 4

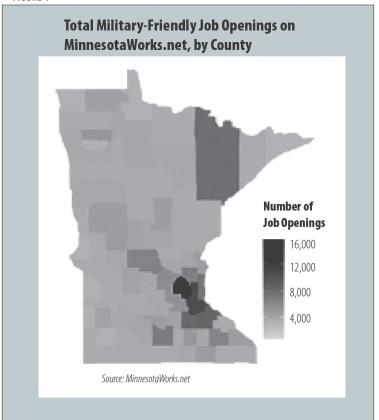


FIGURE 5

